

## Welcome to Housing Online from Nottingham City Council Housing Services Option 1

Housing Online lets you manage your tenancy online, which means you do not have to call us to do things like check your rent balance. You can access it yourself with the minimum of fuss.

If you are already on Nottingham's Housing Register you can bid for available homes through Housing Online.

If you're not, this is also the place where you can find out if you're eligible to join the Housing Register. You will need to create a Housing Online account to do this.

If you already have an account, please log in 'clicking the blue button' as below with your Username/email address and password.

If this is your first time you will need to register to create a Housing Online account. To do this please make sure you have a valid email address and a password of your choosing. If not strong enough, it will not allow you to proceed, and you will be prompted to change it.

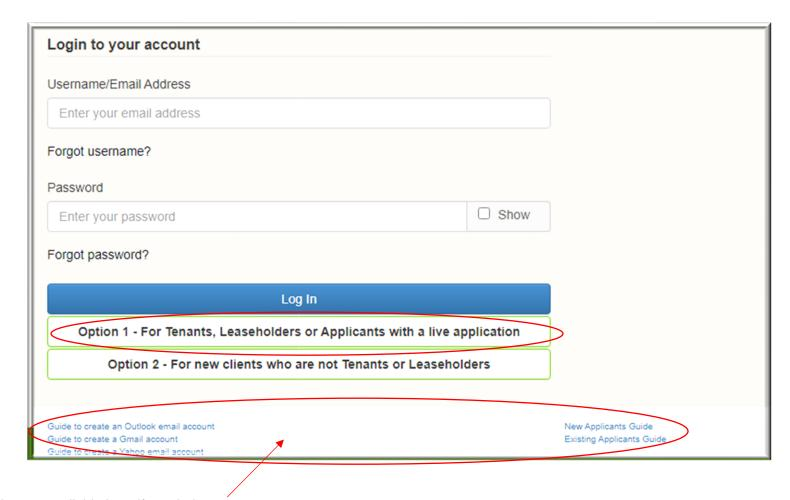
Please read the details below on how to register an account by selecting Option 1

You can click on the links below to view the guides or video to help you. It is very important you select the correct option when you register.

This guide is for OPTION 1 - I don't have a Housing Online Account and I am a Nottingham City Council / Nottingham City Homes Registered Provider Ltd tenant or leaseholder OR I don't have a Housing Online Account, but I do have a 'live' HomeLink application.

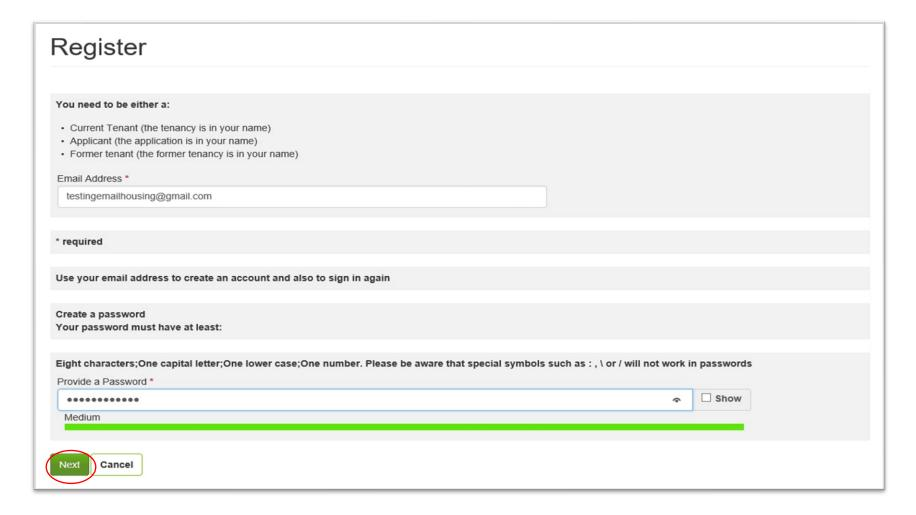
Before you register, you will need an email address. If you don't have one, you will need to set one up. You can sign up for a free email account from a number of providers, like <u>Gmail</u>, <u>Yahoo</u> and <u>Live</u>. If you're not sure of how to set up an account, we have online guides available on the website.

1. Go to <a href="https://housingonline.ncchousing.org.uk">https://housingonline.ncchousing.org.uk</a> and you will see the screen below. Click 'Option 1 – For Tenants, Leaseholders or Applicants with a live application'

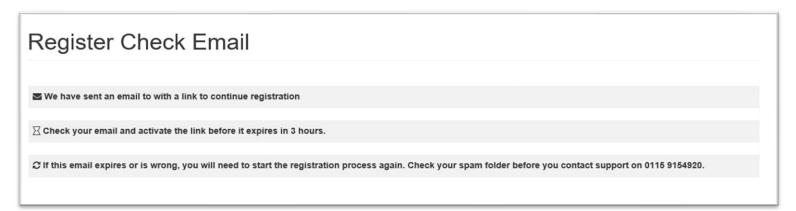


Links to guides are available here if needed

2. Enter your email address and password and then click 'Next'. Please note that your password must have the following as a minimum: eight letters, one character in uppercase, one character in lower case, one number and **no** special symbols such as: , \ or /



3. You will be sent an email with a link to continue registration. This link expires within three hours so you will need to click it as soon as possible.



4. Go to your email account. You will see the following email, please click 'verify me'.

## Step 2: Provide your details to complete registration

Press this link to provide your details. This link is active for 3 hours from the time it was sent.

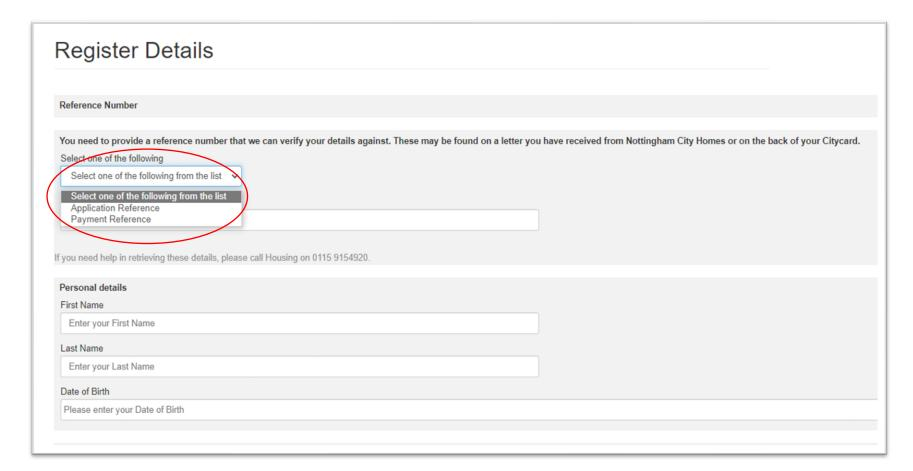


If the button doesn't work, please copy and paste this into your browser:

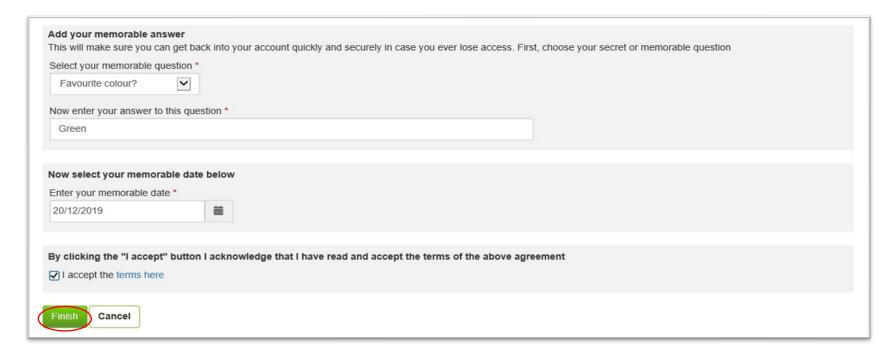
https://housingonline.nottinghamcityhomes.org.uk/pls/houlive\_selfserv/f?p=13000:207:0:INITIALISE:NO:RP:CONF\_ID: 4921091739178539089997634203587835388600

You've been sent this email because this address was registered for an account at the Housing website.

5. You will be taken to a page called 'Register Details' where you will need to provide your application or payment reference, name and date of birth.



6. You will also need to provide a memorable answer and date. Please write these down as you may need these in future. You will also need to tick to confirm you accept the Terms and Conditions, then select 'Finish'.



7. Please then go back to <a href="https://housingonline.ncchousing.org.uk">https://housingonline.ncchousing.org.uk</a> and 'Log In' using your email address and password that you chose earlier. You will now be able to log in to Housing Online.

